

InstruTech®, Inc.

Series 3000 - The New Generation of B-RAX™ Vacuum Gauge Controllers

- 3 Channel Controller for one ionization and two convection gauges or one ionization, one convection and one alternate capacitance diaphragm gauge
- ♦ Various pressure measurement ranges from 2 x 10⁻¹¹ to 1,000 Torr
- 3 analog outputs, 6 setpoint relays, RS232/RS485 serial communications, remote Digital I/O
- Compact space saving half rack design, bench top or panel/rack mount instrument
- ♦ Outstanding product warranty of 5 years



Description

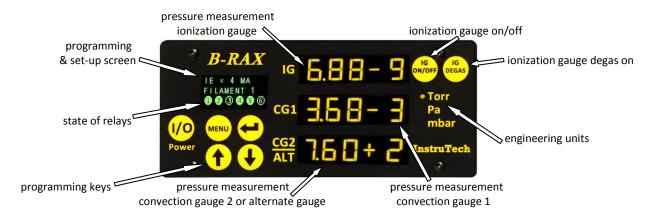
The InstruTech series 3000 B-RAX is a highly versatile vacuum gauge controller capable of operating one ionization gauge (IG) and up to two CVG101 convection vacuum gauge sensors (CG), or one IG, one CG and one alternate gauge such as a capacitance diaphragm gauge (CDG). The ionization gauge on/off, degas functions and emission current selection can be controlled via front panel soft-keys, remote input signals (Digital I/O), or serial communications. IG sensor can also be automatically turned on/off using the measurements from one of the user selectable convection or alternate gauges. When using hot cathode IGs, the B-RAX can be set to automatically switch (auto-ranging) between various emission currents. This results in optimal and stabile pressure readings over the entire measurement range from low to high vacuum. High efficiency power supply design and effective thermal management techniques are used to enable operation of the B-RAX without the need for air movement devices such as troublesome fans. The state of all setpoint relays, emission current, filament in use and error messages for all fault conditions are displayed on the easy to read OLED set-up screen. Filament operation including filament current, filament voltage, emission current and ion current can be displayed in real time to allow monitoring of filament condition.

B-RAX Controller	Ionization Gauge Compatibility			Convection Gauge Compatibility	
B-RAX 3400	One BA601 UHV Nude EB-degas Hot Cathode (2 x 10 ⁻¹¹ to 1 x 10 ⁻³ Torr)			Up to two CVG101 Convection Gauges (1 x 10 ⁻⁴ to 1,000 Torr)	
#####################################					
B-RAX 3300	One BA602 Nude I^2R Hot Cathode $(4 \times 10^{-10} \text{ to } 1 \times 10^{-3} \text{ Torr})$	or	One BA603 Glass I^2R Hot Cathode (4 x 10^{-10} to 1 x 10^{-3} Torr)	Up to two CVG101 Convection Gauges (1 x 10 ⁻⁴ to 1,000 Torr)	
9.5.4.X = 5.88 - 9			An' '		
B-RAX 3200	One IGM400 Hot Cathode (1 x 10 ⁻⁹ to 5 x 10 ⁻² Torr)	or	One CCM500 Cold Cathode (1 x 10 ⁻⁹ to 1 x 10 ⁻² Torr)	Up to two CVG101 Convection Gauges (1 x 10 ⁻⁴ to 1,000 Torr)	
**************************************	MODEST CONTROL		HONSET COMISS		

<u>Specifications</u>			
measurement range:	B-RAX 3400: 2×10^{-11} to 1,000 Torr when used with the BA601 hot cathode IG and CVG101 CG B-RAX 3300: 4×10^{-10} to 1,000 Torr when used with the BA602/603 hot cathode IG and CVG101 CG		
	B-RAX 3200: 1×10^{-9} to 1,000 Torr when used with the IGM400 hot cathode IG and CVG101 CG B-RAX 3200: 1×10^{-9} to 1,000 Torr when used with the CCM500 cold cathode IG and CVG101 CG		
display pressure indication programming & set-up screen	LED - 3 independent pressure display channels - 3 digit plus 2 digit exponent per channel OLED - displays state of all setpoint relays, IG emission current, error messages for fault conditions		
units of measure	Torr, mbar, Pa - user selectable		
functionality IG	powers & operates one InstruTech BA601, BA602, BA603, IGM400 or CCM500 ionization vacuum gauge, B-RAX 3400/3300 are also capable of operating other equivalent brands of nude/glass B-A hot cathode IG		
CG	powers & operates up to 2 InstruTech CVG101 convection or Granville-Phillips® (GP) Convectron® gauges		
alternate gauge	displays pressure from an alternate gauge such as a CDG or other InstruTech modules using the analog input (external power source for these alternate auxiliary devices will be required)		
IG sensor control	IG sensor on/off, degas on/off and emission current can all be controlled via front panel soft-keys, remote input signals (digital I/O) or serial communications. IG sensor can also be automatically turned on/off using the measurements from one of the user selectable convection or alternate gauges.		
IG remote input signals (digital I/O)	IG sensor on/off, degas on/off and emission current can also be set by applying momentary continuity to ground. Also the 9-pin D-sub remote input DIGITAL I/O connector provides pin-pin compatible signals with the GP 358 controller as well as compatible signals with the GP 307.		
setpoint relays / relay contact rating	six single-pole, double-throw (SPDT) / 5 A at 30 Vdc, 5 A at 250 Vac, resistive load, user assignable to any of the gauges (Note- Contact rating applies to units shipped after Nov 1, 2015, See User Manual for older units)		
analog output	three analog outputs, user assignable to any of the gauges:		
IG analog output	log linear 0 to 10 Vdc, 1 V/decade, various scaling selections also provide analog output compatibility with Granville-Phillips® controller models 307, 350 and 358 controllers, or log Linear 1.7 V to 9.3 Vdc (nominal 1.8 to 8.7 Vdc) 0.8 V/decade, or linear 0 to 10 Vdc (useable over 3 decades, also compatible with GP 307 controller)		
combination IG + CG analog output	log linear 0.5 to 7 Vdc, 0.5 V/decade		
CG analog output	log linear 1 to 8 Vdc, 1 V/decade, or 0 to 7 Vdc, 1 V/decade (also compatible with GP 307, 350, 358), or non-linear analog S-curve 0.375 to 5.659 Vdc, or linear 0 to 10 Vdc (useable over 3 decades)		
analog input CDG InstruTech modules serial communications	one 0-10 Vdc analog input signal from a CDG when used as an alternate gauge to CG2, or analog input signal from one of the following InstruTech gauge modules: CVM201, CVM211, IGM401,CCM501 RS485 / RS232 - ASCII protocol		
	(command protocol compatibility with GP 307 and 358 controller is also provided)		
status output	IG sensor on/off status message is displayed on the front panel, by serial communications and by SPDT relay (DIGITAL I/O Connector) rated at 1 A at 30 Vdc resistive, or 1 A at 30 Vac non-inductive.		
	IG degas on/off status or IG error conditions are displayed on the front panel, by serial communications and by an open collector transistor output (ground emitter) rated at 40 V max. VCE, 50 mA IC max.		
IG hot cathode filament switching	user selectable between filament 1 or 2 using the front panel soft-keys or RS232/485 serial communications		
IG hot cathode emission current	B-RAX 3400/3300: 100 μA, 4 mA, 10 mA or automatic switching (auto ranging) between 100 μA, 4 mA, 10 mA B-RAX 3200: 100 μA, 4 mA, or automatic switching (auto ranging) between 100 μA and 4 mA		
IG degas	B-RAX 3400: 40 W, electron bombardment B-RAX 3300: 40 W, resistive (I ² R) B-RAX 3200: 3 W, electron bombardment		
IG overpressure protection	B-RAX 3400/3300: turns off BA601, BA602 or BA603 ion gauge filament at the following default settings: 1×10^{-3} Torr at 100μ A emission current, 5×10^{-4} Torr at 4μ A emission current, 1×10^{-4} Torr at 10μ A emission current		
	B-RAX 3200: turns off IGM400 ion gauge filament or CCM500 sensor at the following factory default setting: 5×10^{-2} Torr at 100 μ A and 1 $\times 10^{-3}$ Torr at 4 mA emission current for IGM400 hot cathode		
	1 x 10 ⁻² Torr for CCM500 cold cathode		
temperature	operating: 0 to + 40 °C storage: -40 to + 70 °C		
humidity	0 to 95% relative humidity, non-condensing		
weight	1.7 lb. (0.7 kg)		


housing	aluminum extrusion - black powder paint finish		
input power	B-RAX 3400/3300: 20 - 28 Vdc, 200 W protected against power reversal and transient over-voltages B-RAX 3200: 20 - 28 Vdc, 36 W protected against power reversal and transient over-voltages		
connectors IG &	gauge cable assemblies provided by InstruTech		
digital	/O 9-pin D-sub male		
serial communicati	RS232: 9-pin D-sub female, RS485: 9-pin D-sub male		
analog I/O, setpoint relays, po	pluggable terminal block (mating connectors included)		
CE compliance	EMC Directive 2004/108/EC, EN 61326-1, EN 55011 Low Voltage Directive 2006/95/EC, EN 61010-1		
environmental	RoHS compliant		

Front Panel Operation




Electrical Connections





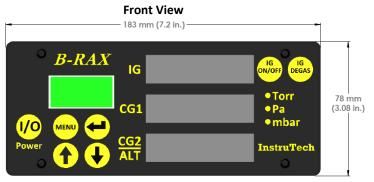
B-RAX 3200

All connections are the same as the B-RAX 3400/3300 except IG (Note IG Collector is removed below)

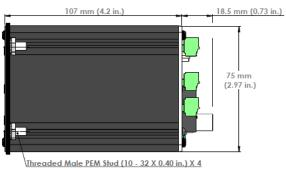


IGM400 Hot Cathode IG, or CCM500 Cold Cathode IG

Outline Drawing



Side View



Ordering Information Part Numbers

B-RAX Vacuum Gauge Controller

3 channel pressure display vacuum gauge controller. Operates one ionization gauge (IG) plus up to two convection gauges (CG), or one IG, one CG and one analog input from an alternate gauge such as a CDG. Includes 6 setpoint relays, 3 analog outputs, Digital I/O, RS232/RS485 serial communications.



B-RAX 3400: Operates one BA601 UHV nude EB-degas hot cathode IG plus up to two CGs B-RAX 3300: Operates one BA602 nude or BA603 glass I²R hot cathode IG plus up to two CGs B-RAX 3200: Operates one IGM400 hot cathode IG or one CCM500 cold cathode IG plus up to two CGs B-RAX 3400 B-RAX 3300 B-RAX 3200

PS330-UA

PS330-UX

Optional 24 Vdc Power Supply for B-RAX

Power Input: 100 - 240 Vac, 50-60 Hz

Power Output: 24 Vdc @ 9.16 A (220 W): For B-RAX 3400 / 3300

24 Vdc @ 2.5 A (60 W): For B-RAX 3200

Connector: 2-pin pluggable terminal block to mate with the B-RAX

Compliance: CE, RoHS, UL (US/Canada), CCC (China)

For B-RAX 3400 / 3300: Power cord with North American 115 Vac plug included

For B-RAX 3400 / 3300: No power cord included*

For B-RAX 3200: Power cord with North American 115 Vac plug included PS301-UA

For B-RAX 3200: No power cord included* PS301-UX



Gauge Cable Length	For BA601/602 Nude IG	For BA601/602	For BA603 Glass IG	For IGM400/CCM500	For CVG101
	to B-RAX 3400/3300	Nude IG to	to B-RAX 3300	To B-RAX 3200	convection gauge
	Bakeable Cable 200 °C*	B-RAX 3400/3300			to all B-RAX models
10 ft. (3 m)	IRNBD441-1-10F	IRN441-1-10F	IRG441-1-10F	BXC400-1-10F	CB421-1-10F
25 ft. (8 m)	IRNBD441-1-25F	IRN441-1-25F	IRG441-1-25F	BXC400-1-25F	CB421-1-25F
50 ft. (15 m)	IRNBD441-1-50F	IRN441-1-50F	IRG441-1-50F	BXC400-1-50F	CB421-1-50F
>50 ft. consult factory	consult factory	consult factory	consult factory	consult factory	consult factory

^{*} The IRNBD441 bakeable Nude IG cable is provided with push-on sockets for connection to the Nude gauge pins (BA601/602 pins) and is bakeable to 200 °C. All other cables listed above are rated for 50 °C ambient temperature. All IG cables listed above can be used with either single or dual filament ion gauges and filament switching is controlled from the B-RAX controller.

001007

BA601, BA602, BA603, IGM400, CCM500 ionization gauges	See BA601, BA602, BA603, IGM400 or CCM500 Hornet™ ionization gauge data sheets
CVG101 convection gauge	See CVG101 Worker Bee™ convection gauge data sheet

Granville-Phillips® and Convectron® are registered trademarks of MKS Instruments, Andover, MA.



InstruTech®, Inc. 1475 S. Fordham Street Longmont, CO 80503 USA

Fax: +1-303-678-1754 E-mail info@instrutechinc.com Web www.instrutechinc.com

Phone +1-303-651-0551